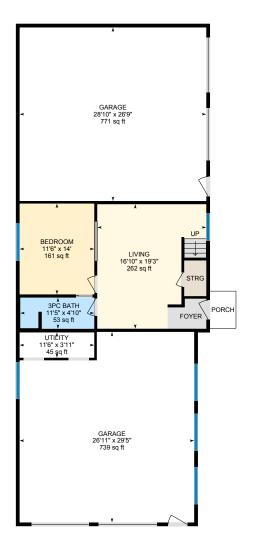
Main Building: Total Exterior Area Above Grade 1845.24 sq ft



Garage: Total Exterior Area Above Grade 1230.99 sq ft









Living Space - Main Floor

Living Space - 2nd Floor



PREPARED: 2023/05/08

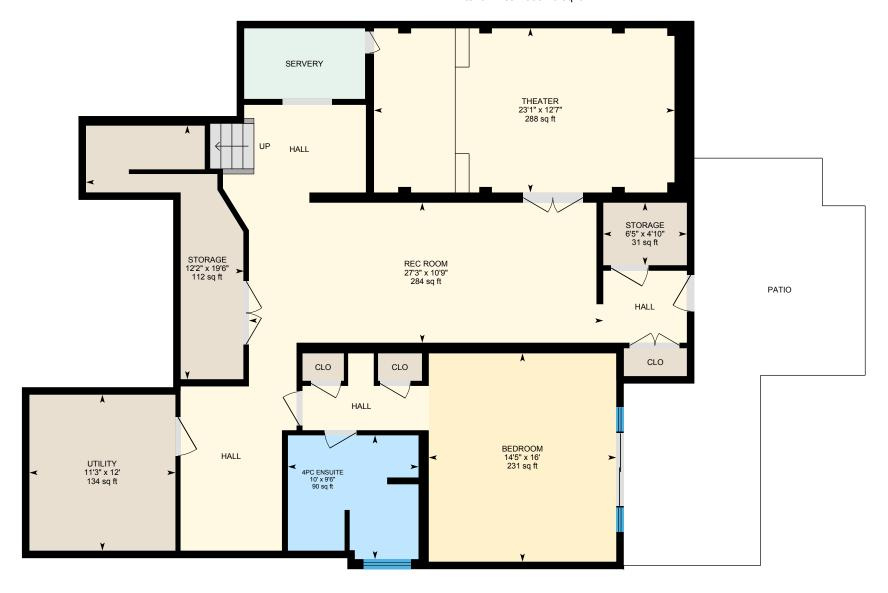
Main Floor Exterior Area 1845.24 sq ft
Interior Area 1726.60 sq ft
Excluded Area 587.79 sq ft







Basement (Below Grade) Exterior Area 1745.69 sq ft
Interior Area 1630.20 sq ft





PREPARED: 2023/05/08



Living Space - Main Floor Exterior Area 614.20 sq ft

Interior Area 560.38 sq ft
Excluded Area 1651.63 sq ft








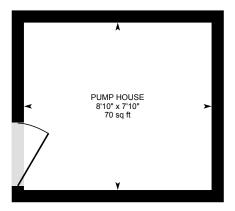
Living Space - 2nd Floor Exterior Area 616.79 sq ft Interior Area 559.65 sq ft








Water Pump House Excluded Area 89.96 sq ft







Property Details

Room Measurements

Only major rooms are listed. Some listed rooms may be excluded from total interior floor area (e.g. garage). Room dimensions are largest length and width; parts of room may be smaller. Room area is not always equal to product of length and width.

Main Building

MAIN FLOOR

4pc Bath: 9'9" x 10' | 71 sq ft

4pc Ensuite: 10'3" x 13'4" | 104 sq ft
Bedroom: 13'4" x 11'3" | 139 sq ft
Dining: 11'7" x 13'2" | 153 sq ft
Garage: 20'10" x 20'4" | 358 sq ft
Kitchen: 13'6" x 12'4" | 166 sq ft
Laundry: 6'10" x 8'5" | 57 sq ft
Living: 15'9" x 19'11" | 301 sq ft
Office: 13'5" x 8'8" | 116 sq ft
Primary: 13'4" x 14'2" | 189 sq ft
Sun Room: 13'1" x 13'4" | 174 sq ft

BASEMENT

4pc Ensuite: 9'6" x 10' | 90 sq ft
Bedroom: 16' x 14'5" | 231 sq ft
Rec Room: 10'9" x 27'3" | 284 sq ft
Storage: 19'6" x 12'2" | 112 sq ft
Storage: 4'10" x 6'5" | 31 sq ft
Theater: 12'7" x 23'1" | 288 sq ft
Utility: 12' x 11'3" | 134 sq ft

Garage

LIVING SPACE - MAIN FLOOR

3pc Bath: 11'5" x 4'10" | 53 sq ft Bedroom: 11'6" x 14' | 161 sq ft Garage: 28'10" x 26'9" | 771 sq ft

Floor Area Information

Floor areas include footprint area of interior walls. All displayed floor areas are rounded to two decimal places. Total area is computed before rounding and may not equal to sum of displayed floor areas.

Main Building

MAIN FLOOR

Interior Area: 1726.60 sq ft Excluded Area: 587.79 sq ft Perimeter Wall Thickness: 6.9 in Exterior Area: 1845.24 sq ft

BASEMENT (Below Grade)

Interior Area: 1630.20 sq ft Perimeter Wall Thickness: 6.9 in Exterior Area: 1745.69 sq ft

Garage

LIVING SPACE - MAIN FLOOR

Interior Area: 560.38 sq ft Excluded Area: 1651.63 sq ft Perimeter Wall Thickness: 6.9 in Exterior Area: 614.20 sq ft

LIVING SPACE - 2ND FLOOR

Interior Area: 559.65 sq ft
Perimeter Wall Thickness: 6.9 in
Exterior Area: 616.79 sq ft



Property Details

Room Measurements

Garage: 26'11" x 29'5" | 739 sq ft Living: 16'10" x 19'3" | 262 sq ft Utility: 11'6" x 3'11" | 45 sq ft

LIVING SPACE - 2ND FLOOR
Dining: 11'9" x 7'11" | 91 sq ft
Kitchen: 11'9" x 6'3" | 70 sq ft
Living: 17'5" x 15'3" | 194 sq ft

Water Pump House

WATER PUMP HOUSE

Pump House: 7'10" x 8'10" | 70 sq ft

Customer Name: Kevin Thygesen

Customer Company: RE/MAX REALTY PROFESSIONALS

Prepared: May 8, 2023

Project Date: May 6th, 2023

Kevin Thygesen

RE/MAX REALTY PROFESSIONALS

#10, 6020 - 1A STREET S.W. CALGARY. Alberta T2H0G3

403-874-4443

kevin@realestaterightnow.com https://www.realestaterightnow.com/

Floor Area Information

Water Pump House

WATER PUMP HOUSE
All space is excluded

Total Above Grade Floor Area, Main Building

Interior Area: 1726.60 sq ft Excluded Area: 587.79 sq ft Exterior Area: 1845.24 sq ft

Total Above Grade Floor Area, Garage

Interior Area: 1120.03 sq ft Excluded Area: 1651.63 sq ft Exterior Area: 1230.99 sq ft

Total Above Grade Floor Area, Water Pump House

Excluded Area: 89.96 sq ft



iGUIDE Method of Measurement

Definitions

Interior Area is a per floor calculation, made by measuring to the inside surface of the exterior walls. The footprint of all interior walls and staircases is typically included.

Excluded Area is a sum of the area of all rooms (measured to the inside surface of room walls) that are excluded from the Interior Area for a floor and the footprint of corresponding walls. Prescribed area exclusions can vary from region to region. Examples of exclusions are spaces open to below, garages, cold cellars, crawl and reduced height spaces.

Exterior Wall Footprint is the sum of the estimated area of the perimeter wall segments bounding both Interior and Excluded Areas.

Exterior Area is a per floor calculation, made by measuring to the outside surface of the exterior walls and is represented by the sum of the Interior Area and the Exterior Wall Footprint.

Grade is the ground level at the perimeter of the exterior finished surface of a house. A floor is considered to be above grade if its floor level is everywhere above grade.

Total Interior Area is the sum of all Interior Areas.

Total Excluded Area is the sum of all Excluded Areas.

Total Exterior Area is the sum of all Exterior Areas.

Finished Area is a per floor calculation made by adding all enclosed areas in a house that are suitable for year-round use based upon their location, embodying walls, floors, and ceilings and which are similar to the rest of the house. Footprint of walls is attributed to finished area only when the walls are bounding finished areas.

Unfinished Area is a per floor calculation made by adding all enclosed areas that do not meet the criteria for Finished Area. Exceptions are outdoor and non-walkable areas, for example porches or areas open to below. Footprint of walls is attributed to unfinished area only when the walls are exclusively bounding unfinished areas.

Notes

For exterior walls that are adjacent to the outside of the property, where typically only the interior side has measurement data, an estimation of the exterior wall thickness (as directly measured at the property) is used to calculate its footprint. Considerations are not made for varying wall thickness along the perimeter.

Disclaimer

All dimensions and floor areas must be considered approximate and are subject to independent verification.

PDF Floor Plans

- A. RECA RMS 2017: Color is used to indicate all included areas. Excluded and not reported areas are shown in white. Walls are always shown in black.
- B. ANSI Z765 2021: Color is used to indicate all finished areas. Unfinished and not reported areas are shown in white. Walls are always shown in black.

More Information About the Standards

- A. RECA RMS 2017: https://www.reca.ca/licensees-learners/tools-resources/residential-measurement-standard
- B. ANSI Z765 2021: https://www.homeinnovation.com/z765

