Main Floor 1162 SQ FT Ceiling Height 8'0"

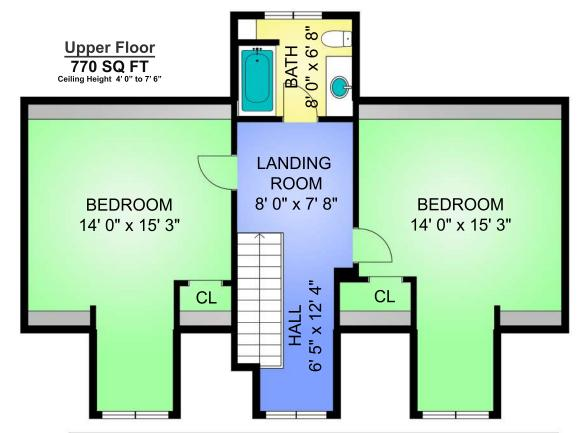




| 6760 WALL ST | | | | | | | |
|--------------|----------|------|-------|----------|---------|--------|-------|
| FLOOR | FINISHED | DECK | PORCH | SHED/STO | CARPORT | GARAGE | TOTAL |
| MAIN | 1162 | 288 | 156 | 179 | 285 | 800 | 2870 |
| UPPER | 770 | 0 | 0 | 144 | 0 | 0 | 914 |
| TOTAL | 1932 | 288 | 156 | 323 | 285 | 800 | 3784 |







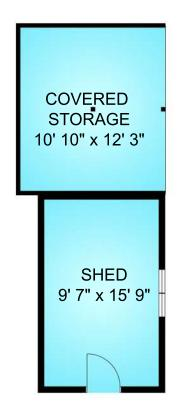


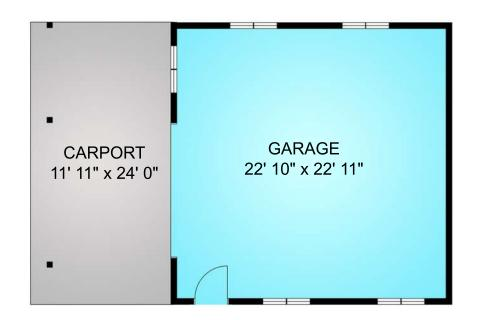


| 6760 WALL ST | | | | | | | |
|--------------|----------|--|--------------|-----------------|-------------|--------|-------|
| FLOOR | FINISHED | DECK | PORCH | SHED/STO | CARPORT | GARAGE | TOTAL |
| MAIN | 1162 | 288 | 156 | 179 | 285 | 800 | 2870 |
| UPPER | 770 | 0 | 0 | 144 | 0 | 0 | 914 |
| TOTAL | 1932 | 288 | 156 | 323 | 285 | 800 | 3784 |
| | PLANS I | The second secon | | TE, IF CRITICAL | | | |
| TOTAL | | MAY NOT BE 1 | 100% ACCURAT | | BUYER TO VE | | _ |

Mike Eddy







Garage 534 SQ FT Ceiling Height 10'0"





| 6760 WALL ST | | | | | | | |
|--------------|----------|------|-------|----------|---------|--------|-------|
| FLOOR | FINISHED | DECK | PORCH | SHED/STO | CARPORT | GARAGE | TOTAL |
| MAIN | 1162 | 288 | 156 | 179 | 285 | 800 | 2870 |
| UPPER | 770 | 0 | 0 | 144 | 0 | 0 | 914 |
| TOTAL | 1932 | 288 | 156 | 323 | 285 | 800 | 3784 |



