Main Building: Total Exterior Area Above Grade 1802.43 sq ft



Main Floor

Exterior Area 1802.43 sq ft





1st Floor (Below Grade) Exterior Area 1323.24 sq ft





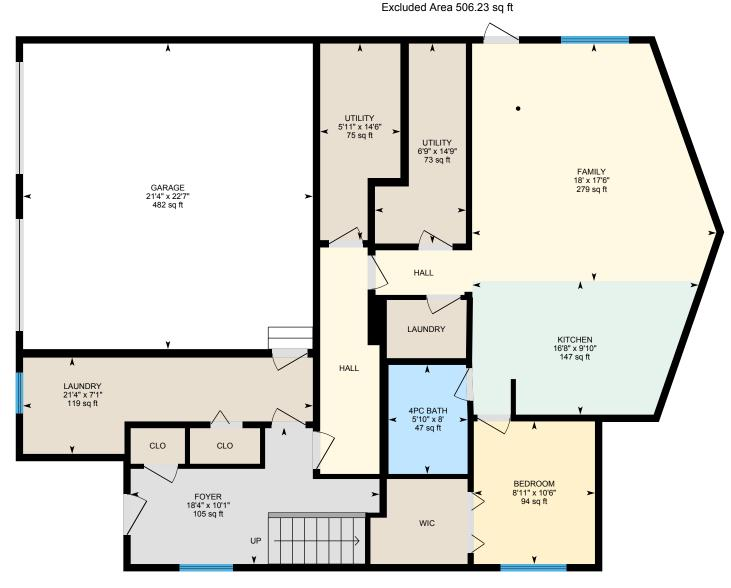
PREPARED: 2024/06/11



Main Floor Exterior Area 1802.43 sq ft Interior Area 1705.12 sq ft Excluded Area 18.44 sq ft CLOSET BEDROOM 14'4" x 11'6" 145 sq ft KITCHEN 16'7" x 11'10" BALCONY 10'2" x 10'4" 179 sq ft 106 sq ft DINING 12'3" x 14' 140 sq ft HALL WIC LIVING 4PC BATH 7'11" x 5'11" 29'1" x 20'6" 437 sq ft 42 sq ft PRIMARY 18'9" x 18'11" 287 sq ft HALL F/P CLOSET DECK 21'8" x 25'4" 454 sq ft DN 5PC ENSUITE BEDROOM 12'3" x 10'6" 114 sq ft 11'1" x 12'5" 114 sq ft OPEN CLOSET 0 5 10 PREPARED: 2024/06/11



1st Floor (Below Grade) Exterior Area 1323.24 sq ft Interior Area 1227.69 sq ft







Property Details

Room Measurements

Only major rooms are listed. Some listed rooms may be excluded from total interior floor area (e.g. garage). Room dimensions are largest length and width; parts of room may be smaller. Room area is not always equal to product of length and width.

Main Building

MAIN FLOOR

4pc Bath: 5'11" x 7'11" | 42 sq ft
5pc Ensuite: 12'5" x 11'1" | 114 sq ft
Balcony: 10'4" x 10'2" | 106 sq ft
Bedroom: 10'6" x 12'3" | 114 sq ft
Bedroom: 11'6" x 14'4" | 145 sq ft
Deck: 25'4" x 21'8" | 454 sq ft
Dining: 14' x 12'3" | 140 sq ft
Kitchen: 11'10" x 16'7" | 179 sq ft
Living: 20'6" x 29'1" | 437 sq ft
Primary: 18'11" x 18'9" | 287 sq ft

1ST FLOOR

4pc Bath: 8' x 5'10" | 47 sq ft
Bedroom: 10'6" x 8'11" | 94 sq ft
Family: 17'6" x 18' | 279 sq ft
Foyer: 10'1" x 18'4" | 105 sq ft
Garage: 22'7" x 21'4" | 482 sq ft
Kitchen: 9'10" x 16'8" | 147 sq ft
Laundry: 7'1" x 21'4" | 119 sq ft
Utility: 14'9" x 6'9" | 73 sq ft
Utility: 14'6" x 5'11" | 75 sq ft

Floor Area Information

Floor areas include footprint area of interior walls. All displayed floor areas are rounded to two decimal places. Total area is computed before rounding and may not equal to sum of displayed floor areas.

Main Building

MAIN FLOOR

Interior Area: 1705.12 sq ft Excluded Area: 18.44 sq ft Perimeter Wall Thickness: 6.5 in Exterior Area: 1802.43 sq ft

1ST FLOOR (Below Grade)

Interior Area: 1227.69 sq ft Excluded Area: 506.23 sq ft Perimeter Wall Thickness: 6.5 in Exterior Area: 1323.24 sq ft

Total Above Grade Floor Area, Main Building

Interior Area: 1705.12 sq ft Excluded Area: 18.44 sq ft Exterior Area: 1802.43 sq ft



Property Details

Customer Name: Richard Greaves

Customer Company: RE/Max Alpine Realty

Prepared: Jun 11, 2024

Customer Company: RE/MAX Alpine Realty - Richard Greaves

The Total Above Grade Floor Area is the RMS size of the property. Use Exterior Area for detached properties, duplex properties and townhomes and Interior Area for properties with common walls aka apartment properties.

The newly required schematics from CREB, as well as supplement measurement sheet are part of your PDF Floorplan download. RMS reports, plans or data provided may not be altered in any way or used for any property other than that listed in the title of the report and doing so may be punishable by law. RMS reports provided by iGuide, Planitar and Canmore HD Photography are considered legal documents.

All rights to all photography and iGuide reports in this package are held by Canmore HD Photography and may not be transferred or reproduced without written permission from Canmore HD Photography. Photography provided may not be used in Air B&B, VRBO or any other form of commercial marketing outside of the real estate listing without legal permission from the rights holder aka Canmore HD Photography.

This property was measured by Canmore HD Photography.

Property measured: June 10 2024

RMS / Photography provided by Canmore HD Photography. www.CanmoreHD.com



iGUIDE Method of Measurement

Definitions

Interior Area is a per floor calculation, made by measuring to the inside surface of the exterior walls. The footprint of all interior walls and staircases is typically included.

Excluded Area is a sum of the area of all rooms (measured to the inside surface of room walls) that are excluded from the Interior Area for a floor and the footprint of corresponding walls. Prescribed area exclusions can vary from region to region. Examples of exclusions are spaces open to below, garages, cold cellars, crawl and reduced height spaces.

Exterior Wall Footprint is the sum of the estimated area of the perimeter wall segments bounding both Interior and Excluded Areas.

Exterior Area is a per floor calculation, made by measuring to the outside surface of the exterior walls and is represented by the sum of the Interior Area and the Exterior Wall Footprint.

Grade is the ground level at the perimeter of the exterior finished surface of a house. A floor is considered to be above grade if its floor level is everywhere above grade.

Total Interior Area is the sum of all Interior Areas.

Total Excluded Area is the sum of all Excluded Areas.

Total Exterior Area is the sum of all Exterior Areas.

Finished Area is a per floor calculation made by adding all enclosed areas in a house that are suitable for year-round use based upon their location, embodying walls, floors, and ceilings and which are similar to the rest of the house. Footprint of walls is attributed to finished area only when the walls are bounding finished areas.

Unfinished Area is a per floor calculation made by adding all enclosed areas that do not meet the criteria for Finished Area. Exceptions are outdoor and non-walkable areas, for example porches or areas open to below. Footprint of walls is attributed to unfinished area only when the walls are exclusively bounding unfinished areas.

Notes

For exterior walls that are adjacent to the outside of the property, where typically only the interior side has measurement data, an estimation of the exterior wall thickness (as directly measured at the property) is used to calculate its footprint. Considerations are not made for varying wall thickness along the perimeter.

Disclaimer

All dimensions and floor areas must be considered approximate and are subject to independent verification.

PDF Floor Plans

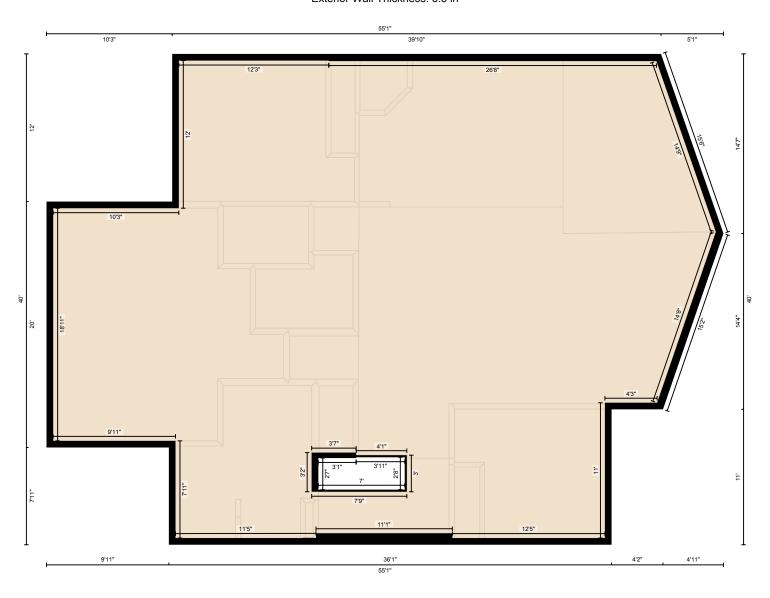
- A. RECA RMS 2024: Color is used to indicate all included areas. Excluded and not reported areas are shown in white. Walls are always shown in black.
- B. ANSI Z765 2021: Color is used to indicate all finished areas. Unfinished and not reported areas are shown in white. Walls are always shown in black.

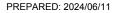
More Information About the Standards

- A. RECA RMS 2024: https://www.reca.ca/licensees-learners/tools-resources/residential-measurement-standard
- B. ANSI Z765 2021: https://www.homeinnovation.com/z765



Measurement Diagram for: Main Floor Exterior Wall Thickness: 6.5 in







Measurement Diagram for: 1st Floor Exterior Wall Thickness: 6.5 in

